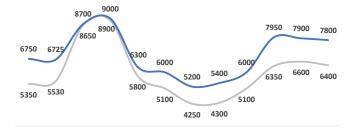


SNAPSHOT

Serbia **DECEMBER 2020**

Asylum-seekers and migrants - presence and shelter



Jan-20 Feb-20 Mar-20 Apr-20 May-20 Jun-20 Jul-20 Aug-20 Sep-20 Oct-20 Nov-20 Dec-20

Overall presence

-Accommodated in Govt. Centres

Total (observed) arrivals - December:

Total (observed) arrivals - November:

Intentions to seek asylum - December:

Intentions to seek asylum - November:

Substantive decisions - December:

Substantive decisions - November:

Positive decisions - December:

Positive decisions - November:



*To see Site Profiles, please click on the above map

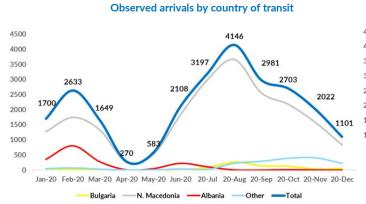


Asylum processing

Asylum intentions/applications/decisions 94 681 97 Applications for asylum submitted – December: 25 Applications for asylum submitted - November: 8 290 253 240 8 11 1 Jan-20 Feb-20 Mar-20 Apr-20 May-20 Jun-20 Jul-20 Aug-20 Sep-20 Oct-20 Nov-20 Dec-20 4

Intentions

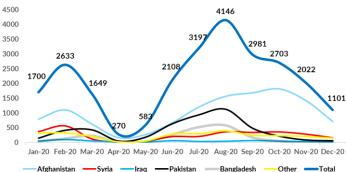
Observed new arrivals - demographics and country of transit



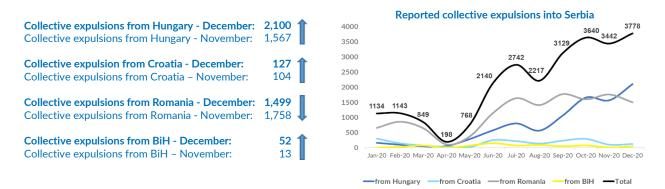
Observed arrivals by country of origin

Applications

Decisions



Reported pushbacks into Serbia

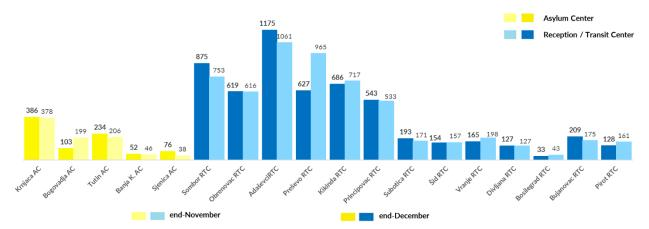


Reported pushbacks from Serbia to North Macedonia



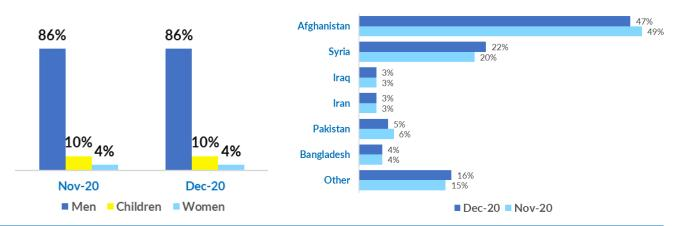
Jan-20 Feb-20 Mar-20 Apr-20 May-20 Jun-20 Jul-20 Aug-20 Sep-20 Oct-20 Nov-20 Dec-20

Pushbacks from Serbia to North Macedonia



Occupancy of Asylum and Reception/Transit Centers

Profile of asylum-seekers/migrants



Asylum statistics are provided by the Ministry of Interior and government centres statistics by SCRM. Other information is based on findings of UNHCR staff and partners. If you use this content, please refer to UNHCR as source.

CONTACTS: Reporting: Vera Dragović-O'Donnell +381 63 343 521; Media: Mirjana Milenkovski +381 63 275 154