

OF INCIDENTS

112 GBV incidents cases reported

% OF PERSON AFFECTED (DISAGGREGATED)



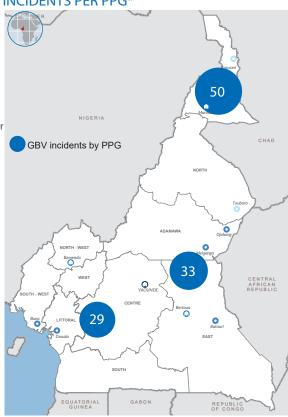




Place GBV Incident Occured 2% Bush / fields / forest 5% Others 6% Domicile of the perpetrator 87% Home of the survivor

PLACE GBV INCIDENTS OCCURED

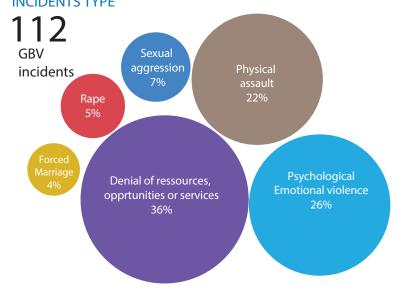
INCIDENTS PER PPG*



OVERVIEW

GBV incidents presented in this dashboard were collected and reported by the UNHCR and its partners. survivors are refugees and asylum seekers. Based on field collection, 54% of GBV incidents took place in the country of asylum (Cameroon) against 46% in the countries of origin. Women and girls are disproportionately affected representing 96% of identified survivors

INCIDENTS TYPE



ALLEGED PERPETRATORS

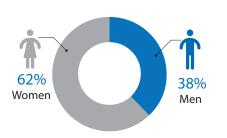
60Perpetrators of GBV



RESPONSE AND PREVENTION ACTIVITIES

Awareness-raising activities on GBV

32,681 People sensitized during awareness-raising activities







GBV Assistance

