POPULATION AND FUNDING OVERVIEW

Forcibly displaced and stateless population

14.3 million people | 2022

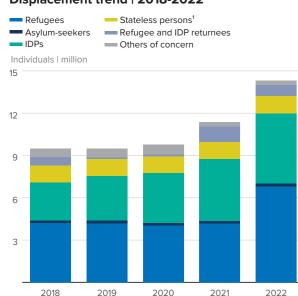


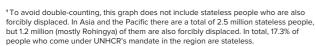
Regional funding and earmarking

\$768.4 million funds available | 2022

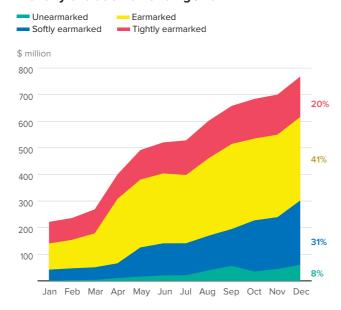


Displacement trend | 2018-2022



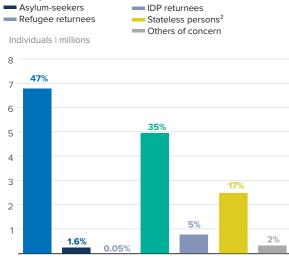


Monthly evolution of funding | 2022



Breakdown by population type in 2022

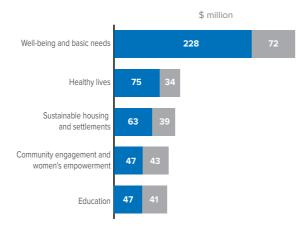
Refugees



² This chart shows the full number of stateless people, including those who are also displaced and thus counted in another category. The percentages represent the share of the regional total of forcibly displaced and stateless people. Due to double-counting of stateless displaced people, the percentages may add up to more than 100%.

Top five areas of expenditure in 2022

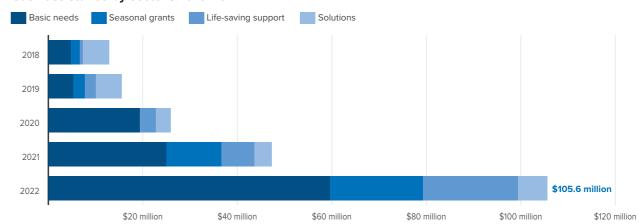




For more detailed information on UNHCR's response please visit Global Focus

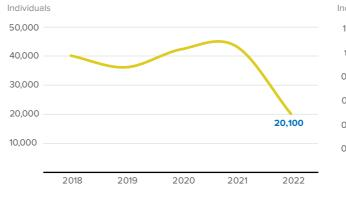
TRENDS IN RESPONSE

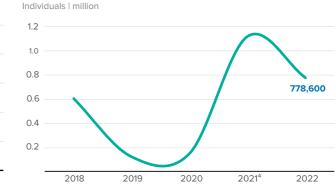
Cash assistance by sector | 2018-2022



Stateless persons for whom nationality is granted or confirmed | 2018-2022³

IDP returns across the region | 2018-2022





MULTI-SECTOR MONITORING RESULTS



3.3 million forcibly displaced and stateless people accessed protection services

• 2021 result: 2.6 million

1.5 million forcibly displaced and stateless children accessed protection services

Basic needs



1.6 million forcibly displaced and stateless people received cash assistance

• 2021 result: 911,000



73% of countries had a multi-channel feedback and response system that was designed based on consultations with forcibly displaced and stateless people

Nutrition 0

(40)



16,200 children 6-59 months admitted for treatment of moderate acute malnutrition (MAM)

3,000 children 6-59 months admitted for treatment of severe acute malnutrition (SAM)

Health



2.9 million forcibly displaced and stateless people received essential healthcare services

• 2021 result: 1.3 million

189,300 women and girls received sexual and reproductive health services (ante- or post-natal care, delivery, contraceptive or gender-based violence clinical services)

624,400 forcibly displaced and stateless people received mental health and psychosocial support services

· 2021 result: 250.900

³ Historical data has been revised.

⁴ Figure for 2021 updated after the publication of Global Report 2021.