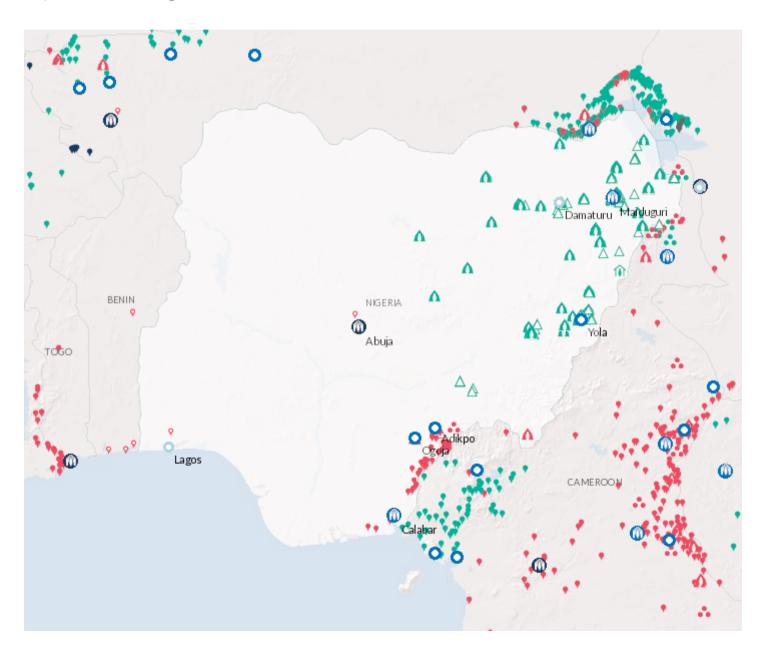


2018 Year-End report

1/7/2019

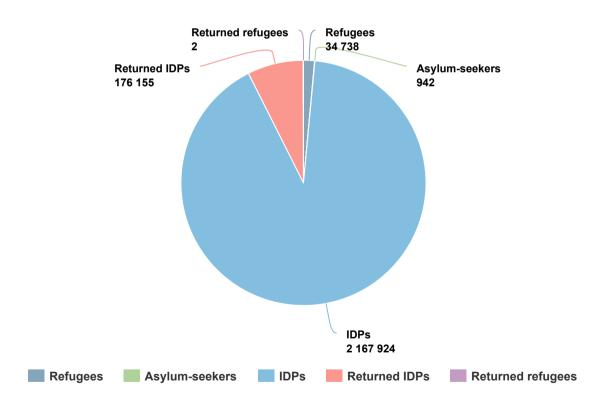
Operation: Nigeria



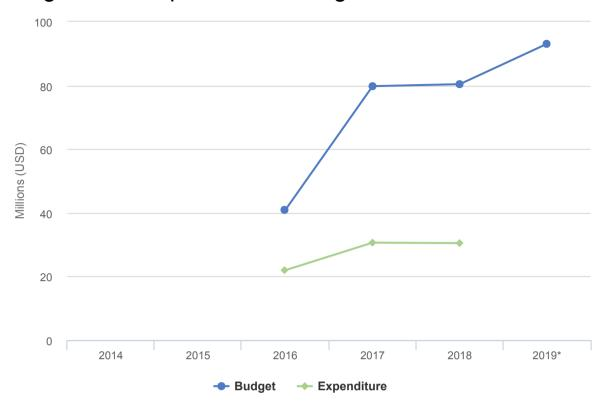
People of Concern

0% 2018

2018	2,379,761
2017	2,379,195
2016	2,911,012



Budgets and Expenditure for Nigeria



Operational context

Nigeria continues to face a complex humanitarian situation with no end in sight with the insurgency by Boko Haram fighters. Although the Nigerian military made significant gains, Boko Haram still constitutes a serious threat to security in the northeastern states of Adamawa, Borno and Yobe. Towards the end of 2018, there was a surge in attacks, and at least four of the liberated six Local Governance Areas were retaken by the insurgents. Since the start of the conflict in 2009, more than 27,000 people have reportedly been killed, while critical civilian infrastructure and assets have been destroyed. Also, the herder-farmers conflicts in the Middle Belt (Benue, Nasarawa and Taraba states) were on the increase in 2018.

The operating environment became more challenging due to violence against aid workers. In 2018, six aid workers were killed, and one abducted. The prevailing insecurity has forced the suspension of aid operations and withdrawal of humanitarians in some key locations, leaving some 823,000 people without access to basic services.

Some 32,600 Cameroonian refugees arrived in Nigeria in 2018, with the majority settling in host communities in Cross River and Benue States. Due to security concerns, the Government of Nigeria encouraged the establishment of settlements far from the border areas.

The continuous influx of returnees and overcrowding of IDP camps in northeastern states increased the risk of outbreaks of cholera, hepatitis, meningitis and measles. Freedom of movement of the civilian population remained limited, and people living in urban centres were not able to access land for agriculture, nor humanitarians managed to access remote villages beyond a small security perimeter defined by military authorities.

Population trends

By the end of 2018, as many as 7.1 million people (of which 3.9 million were women and girls) were in need of humanitarian assistance in north-east Nigeria as a result of the protracted crisis. The continuing conflict has left 1.9 million people in Adamawa, Borno and Yobe states forcibly displaced. In addition, nearly 230,000 Nigerian refugees have fled to Cameroon, Chad and Niger.

Since September 2017, Nigeria has been receiving an influx of Anglophone Cameroonians affected by the crisis in the northwest and southwest regions of Cameroon. By the end of 2018, some 32,600 Cameroonian refugees were registered in Nigeria. Out of this, 2,790 were installed and registered in Anyake settlement in Benue State and approximately 7,240 were in Adagom settlement in Cross River State. The rest of the refugees remained within host communities.

At the end of 2018, there were close to 2,140 urban refugees and some 940 asylum-seekers, the majority from the Central African Republic and the Democratic Republic of the Congo, with thirty other nationalities represented. The refugees in protracted situation are residing mainly in Abuja, Kano, Lagos, Ogun and Oyo.

Key achievements

UNHCR continued to prioritize capacity building for local partners and government counterparts in order to strengthen national response mechanisms. As far as the security situation allowed, UNHCR prioritized protection by presence through field monitoring. This was implemented through local coordination groups in the LGAs.

Nigerian returnees' registration was established with UNHCR's support. Throughout the year: 40,000 returnees from Cameroon and Niger were registered; 20,000 households went through biometric registration of vulnerable

individuals; 2,940 people, including security/military officers, immigration officers, government officials, implementing partners, traditional leaders, were trained. The trainings covered areas, such as protection from sexual exploitation and abuse; human rights; resolution of housing and land property disputes; integrated protection programming; protection mainstreaming; GBV prevention and response; and accountability to affected population

A return strategy was developed and adopted by humanitarian community both at state and federal level. Cross-border meetings between UNHCR's offices in Cameroon and Nigeria also improved information sharing, while go-and-see and come-and-tell visits took place.

UNHCR provided cash grants to cover food, livelihood, and shelter needs, while enhancing refugees' self-reliance and resilience. At the end of 2018, a joint Strategic mission of UNHCR and WFP HQ officials visited the areas hosting Cameroonian refugees. It was agreed that WFP will be supporting refugees through UNHCR cash platform. The agreed joint program is to be implemented in 2019. By November 2018, cash for food was distributed to 7,580 Cameroonian refugees; cash for shelter to 2,370 refugees and vulnerable hosts; and cash for livelihoods to 1,160 refugees and vulnerable hosts.

Unmet needs

Given limited resources and limited accessibility to all LGAs, UNHCR has prioritized the most vulnerable population for protection and assistance in selected LGAs. As a result, significant proportion of the affected population could not be reached with critical interventions.

Underfunding also meant that the food and medical needs of all Cameroonian refugees could not be met. Some refugee children of secondary school age could not be enrolled in schools, leading to an increased the risk of exploitation, including sexual abuse, early marriages and pregnancies. Barriers to livelihoods and self-sufficiency included the inability to provide adequate start-up kits for skilled refugees to successfully run their business.

2018 Expenditure for Nigeria | USD

The following table presents the final budget and funds available by pillar and the final expenditure at the objective-level, as reported at year-end.

Income from contributions* 9,760,006 929,471 100,243 10,7	789,719 421,666 211,384 666,925 544,191 34,979
Income from contributions* 9,760,006 929,471 100,243 10,7	789,719 421,666 211,384 766,925 544,191
Other funds available / transfers 1,915,330 6,799,286 11,707,050 20,4 Total funds available 11,675,335 17,728,757 11,807,292 31,2 Expenditure by Objective Favourable Protection Environment Law and policy 541,585 0 225,340 76 Legal remedies and legal assistance 0 265,106 279,085 9 Public attitudes towards persons of concern 34,979 0 0 0 Subtotal 576,563 265,106 504,425 1,34 Fair Protection Processes and Documentation Registration and profiling 5,548 319,922 372,559 68 Status determination 729,844 0 0 7 Individual documentation 0 0 325,814 3 Civil status documentation 27,935 0 0 Subtotal 763,328 319,922 698,373 1,76 Security from Violence and Exploitation 136,492 777,833 1,289,856 2,20	421,666 211,384 766,925 544,191
Total funds available 11,675,335 7,728,757 11,807,292 31,2	211,384 266,925 544,191
Favourable Protection Environment Law and policy 541,585 0 225,340 76 Legal remedies and legal assistance 0 265,106 279,085 9 Public attitudes towards persons of concern 34,979 0 0 0 Subtotal 576,563 265,106 504,425 1,34 Fair Protection Processes and Documentation Registration and profiling 5,548 319,922 372,559 69 Status determination 729,844 0 0 0 77 Individual documentation 0 0 325,814 3 Civil status documentation 27,935 0 0 0 Subtotal 763,328 319,922 698,373 1,76 Security from Violence and Exploitation 136,492 777,833 1,289,856 2,2	544,191
Law and policy 541,585 0 225,340 76 Legal remedies and legal assistance 0 265,106 279,085 9 Public attitudes towards persons of concern 34,979 0 0 0 Subtotal 576,563 265,106 504,425 1,344 Fair Protection Processes and Documentation Registration and profiling 5,548 319,922 372,559 69 Status determination 729,844 0 0 0 75 Individual documentation 0 0 325,814 33 Civil status documentation 27,935 0 0 Subtotal 763,328 319,922 698,373 1,765 Security from Violence and Exploitation Protection from effects of armed conflict 136,492 777,833 1,289,856 2,365	544,191
Law and policy 541,585 0 225,340 76 Legal remedies and legal assistance 0 265,106 279,085 9 Public attitudes towards persons of concern 34,979 0 0 0 Subtotal 576,563 265,106 504,425 1,34 Fair Protection Processes and Documentation 8 319,922 372,559 68 Status determination 729,844 0 0 0 7 Individual documentation 0 0 325,814 3 Civil status documentation 27,935 0 0 Subtotal 763,328 319,922 698,373 1,76 Security from Violence and Exploitation Protection from effects of armed conflict 136,492 777,833 1,289,856 2,2	544,191
Legal remedies and legal assistance 0 265,106 279,085 9 Public attitudes towards persons of concern 34,979 0 0 0 Subtotal 576,563 265,106 504,425 1,34 Fair Protection Processes and Documentation Registration and profiling 5,548 319,922 372,559 69 319,922 372,559 69 69 Status determination 729,844 0 0 0 0 0 77 Individual documentation 0 0 0 325,814 3 3 3 Civil status documentation 27,935 0 0 0 0 0 Subtotal 763,328 319,922 698,373 1,76 3 Security from Violence and Exploitation Protection from effects of armed conflict 136,492 777,833 1,289,856 2,2	544,191
Public attitudes towards persons of concern 34,979 0 0 Subtotal 576,563 265,106 504,425 1,34 Fair Protection Processes and Documentation Registration and profiling 5,548 319,922 372,559 69 Status determination 729,844 0 0 0 72 Individual documentation 0 0 325,814 3 Civil status documentation 27,935 0 0 Subtotal 763,328 319,922 698,373 1,76 Security from Violence and Exploitation 136,492 777,833 1,289,856 2,2	
Subtotal 576,563 265,106 504,425 1,34 Fair Protection Processes and Documentation Registration and profiling 5,548 319,922 372,559 68 Status determination 729,844 0 0 7 Individual documentation 0 0 325,814 3 Civil status documentation 27,935 0 0 Subtotal 763,328 319,922 698,373 1,76 Security from Violence and Exploitation Protection from effects of armed conflict 136,492 777,833 1,289,856 2,2	24 070
Fair Protection Processes and Documentation Registration and profiling 5,548 319,922 372,559 69 Status determination 729,844 0 0 72 Individual documentation 0 0 325,814 3 Civil status documentation 27,935 0 0 Subtotal 763,328 319,922 698,373 1,78 Security from Violence and Exploitation Protection from effects of armed conflict 136,492 777,833 1,289,856 2,2	34,979
Registration and profiling 5,548 319,922 372,559 69 Status determination 729,844 0 0 7 Individual documentation 0 0 325,814 3 Civil status documentation 27,935 0 0 Subtotal 763,328 319,922 698,373 1,78 Security from Violence and Exploitation Protection from effects of armed conflict 136,492 777,833 1,289,856 2,2	46,095
Status determination 729,844 0 0 72 Individual documentation 0 0 325,814 3 Civil status documentation 27,935 0 0 Subtotal 763,328 319,922 698,373 1,73 Security from Violence and Exploitation Protection from effects of armed conflict 136,492 777,833 1,289,856 2,2	
Individual documentation 0 0 325,814 3 Civil status documentation 27,935 0 0 Subtotal 763,328 319,922 698,373 1,73 Security from Violence and Exploitation Protection from effects of armed conflict 136,492 777,833 1,289,856 2,2	98,029
Civil status documentation 27,935 0 0 Subtotal 763,328 319,922 698,373 1,78 Security from Violence and Exploitation Protection from effects of armed conflict 136,492 777,833 1,289,856 2,2	729,844
Subtotal 763,328 319,922 698,373 1,78 Security from Violence and Exploitation Protection from effects of armed conflict 136,492 777,833 1,289,856 2,2	325,814
Security from Violence and Exploitation Protection from effects of armed conflict 136,492 777,833 1,289,856 2,2	27,935
Protection from effects of armed conflict 136,492 777,833 1,289,856 2,2	781,622
	,204,181
SGBV prevention and response 148,493 431,575 975,279 1,59	55,348
Non-arbitrary detention 13,422 0 0	13,422
Child protection 0 0 211,022 2	211,022
Subtotal 298,408 1,209,408 2,476,157 3,98	83,973
Basic Needs and Essential Services	
Health 896,094 0 0 89	96,094
Reproductive health and HIV/ Aids response 31,270 11 0	31,282
Nutrition 32,116 0 0	32,116
Food security 728,753 0 0 7	728,753
Water 209,550 0 0 20	09,550
Sanitation and hygiene 109,980 0 0 10	09,980

	Pillar 1 Refugee programme	Pillar 3 Reintegration projects	Pillar 4 IDP projects	Total
Shelter and infrastructure	2,182,415	1,145,967	1,510,583	4,838,965
Basic and domestic and hygiene Items	1,063,569	837,571	791,652	2,692,792
Services for persons with specific needs	354,265	0	0	354,265
Education	301,999	0	0	301,999
Subtotal	5,910,012	1,983,549	2,302,235	10,195,797
Community Empowerment and Self Relia	ance			
Community mobilization	0	0	632,511	632,511
Co-existence with local communities	0	392,110	0	392,110
Self-reliance and livelihoods	844,783	1,184,041	976,528	3,005,353
Subtotal	844,783	1,576,151	1,609,039	4,029,974
Durable Solutions				
Solutions strategy	221,215	0	212,351	433,567
Voluntary return	0	1,209,315	0	1,209,315
Reintegration	0	196,055	0	196,055
Subtotal	221,215	1,405,370	212,351	1,838,937
Leadership, Coordination and Partnersh	ips			
Coordination and partnerships	375,301	1,180	266,155	642,636
Camp management and coordination	0	0	1,283,316	1,283,316
Donor relations	0	0	648,970	648,970
Subtotal	375,301	1,180	2,198,441	2,574,922
Logistics and Operations Support				
Supply chain and logistics	131,999	246,218	0	378,216
Operations management, coordination and support	2,179,958	628,194	1,531,947	4,340,100
Subtotal	2,311,957	874,412	1,531,947	4,718,316
2018 Expenditure Total	11,301,568	7,635,099	11,532,968	30,469,635

*Income from contributions includes indirect support costs that are recovered from contributions to Pillars 3 and 4, supplementary budgets and the "New or additional activities – mandate-related" (NAM) Reserve. Contributions towards all pillars are included under Pillar 1.