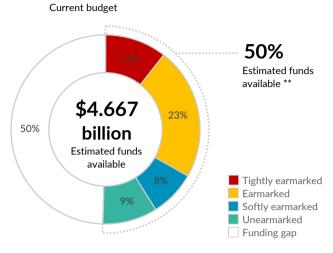
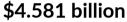


## \$9.248 billion

## **Global Overview**

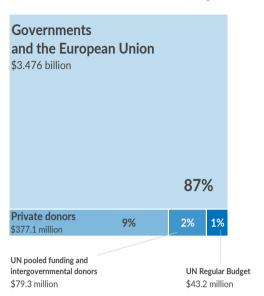
as at 13 September 2021





Projected funding gap \*

**CONTRIBUTIONS** 1 | USD



#### Unearmarked Softly Earmarked Tightly Total earmarked earmarked Total 577,814,231 672,073,740 1,847,881,373 834,868,870 3,932,638,215 United States of America R 287,582,472 30,794,207 1,533,687,393 1,852,064,072 348,909,951 Germany 25,985,663 258,924,285 29,638,139 34,361,864 European Union 327,644,314 327,644,314 Japan R 23,408,080 7,233,696 10,015,600 87,408,885 128,066,260 Sweden 66,949,943 14,298,967 23,272,553 1,762,603 106,284,065 79,990,589 2,099,658 15,543,094 4,314,783 101,948,124 Norway 21,243,706 24,190,134 Denmark R 34,604,624 20,173,759 100,212,223 Netherlands R 36,105,033 22,387,712 18.659.786 77,152,532 4,759,479 Canada 9,431,138 50,955,647 76,266,200 11,119,936 1,084,357 9,869,883 España con ACNUR (Spain) NP 55,654,151 67,242,117 633,726 55,064,451 France R 20,152,026 3,692,849 29,201,769 2,017,807 50,110,097 United Kingdom of Great Britain and Northern Ireland 28,391,608 2,836,920 18,881,569 Switzerland 16,376,663 511,771 16,566,066 4,505,925 37,960,425 Private donors worldwide 34,885,765 34,885,765 9,679,565 13,676,943 34,096,364 10,739,857 Private donors in the Republic of Korea 28,517,143 3,743,037 226,653 527,397 33,014,230 USA for UNHCR NP 6,309,457 582,900 176,333 23,423,872 30,492,562 Australia R 7,390,983 14,216,081 3,246,519 24,853,583 Finland R 8,363,202 10,752,688 4,778,973 411,221 24,306,084 Japan for UNHCR NP 20,703,325 1,726,881 1,284,530 23,753,358 38,621 Central Emergency Response Fund <sup>™</sup> 23,712,607 23,712,607 12,544,803 Ireland 3,577,121 5,600,047 1,423,897 23,145,868 UNO-Flüchtlingshilfe (Germany) NP 15,182,029 4,751,200 1,498,790 21,432,019

UNHCR Division of External Relations 1 of 4

<sup>\*</sup> A detailed breakdown is available at the end of this overview.

<sup>\*\*</sup> Percentages may not add up to 100% due to rounding.

Drivete descensio Octor	Unearmarked	Softly earmarked	<b>Earmarked</b>	Tightly earmarked 20,013,773	Total
Private donors in Qatar	2 927 000	-	11.094.429		20,013,773
Republic of Korea	3,827,000	-	11,086,438	4,074,427 18,077,897	18,987,864 18,077,897
Qatar Private donors in Italy	13,976,042	1,631,443	113,448	2,031,400	17,752,334
Sweden for UNHCR NP	11,919,436	881,965	1,067,553	916,735	14,785,688
Australia for UNHCR NP	11,717,430	12,060,133	1,402,855	791,314	14,783,888
Austria	2,564,439	12,000,133	4,826,102	6,743,391	14,133,932
Private donors in the Netherlands	5,267,389	323,657	4,039,827	4,428,383	14,059,255
Private donors in the United Kingdom of Great Britain and		•			
Northern Ireland	1,295,695	1,650,782	1,178,212	8,012,341	12,137,029
African Development Bank Group	-	-	-	12,111,782	12,111,782
Belgium	11,947,431	-	-	63,816	12,011,247
Education Cannot Wait <sup>M</sup>	-	-	178,459	11,750,464	11,928,923
Luxembourg	2,389,486	1,918,901	4,480,287	3,103,778	11,892,452
Private donors in Canada	5,571,656	1,840,327	550,446	2,254,938	10,217,366
United Nations Peacebuilding Fund <sup>M</sup>	-	-	644,922	9,323,391	9,968,313
Private donors in China	6,372,767	726,056	131,105	1,156,456	8,386,385
Country-based pooled funds <sup>M</sup>	-	-	-	6,958,114	6,958,114
Private donors in Japan	392	71,996	3,002,842	3,566,385	6,641,615
New Zealand	4,098,361	1,049,685	1,459,854	-	6,607,900
Private donors in the United Arab Emirates	927,919	563,810	378,302	3,382,440	5,252,472
Private donors in Thailand	1,679,046	82,063	3,141,645	24,359	4,927,113
Private donors in Lebanon	1,193,217	606,738	207,966	2,811,452	4,819,372
Hungary	-	-	-	4,290,164	4,290,164
China	-	-	2,000,000	2,261,338	4,261,338
Private donors in Switzerland	1,082,564	1,098,922	781,013	1,164,605	4,127,104
Joint United Nations Programme on HIV/AIDS	-	-	1,124,385	2,532,793	3,657,178
Private donors in the United States of America	201,488	100,000	150,276	3,123,554	3,575,318
Czechia	-	232,992	616,685	2,675,308	3,524,984
United Arab Emirates	-	-	1,820,872	1,262,004	3,082,876
Private donors in Denmark	130,534	544,549	9,589	2,278,117	2,962,789
Private donors in France	1,340,654	463,635	259,061	805,395	2,868,745
Private donors in Malaysia	2,695,424	-	34,289	-	2,729,713
Private donors in Norway	-	-	-	2,398,000	2,398,000
International Organization for Migration	-	-	1,313,117	794,620	2,107,737
Russian Federation	550,000	300,000	1,050,000	100,000	2,000,000
Private donors in Brazil	330,567	62,584	1,431,257	-	1,824,408
Private donors in the Philippines	1,208,645	53,353	523,340	-	1,785,339
Private donors in Kuwait	109,770	125,533	61,952	1,332,952	1,630,207
Private donors in Czechia	-	-	-	1,509,926	1,509,926
Spain <sup>2</sup>	-	3,632	-	1,455,156	1,458,788
United Nations Children's Fund	-	-	3,052	1,453,583	1,456,635
Private donors in Greece	1,376,757	53,579	-	-	1,430,336
Private donors in Saudi Arabia	133,929	369,048	151,827	729,022	1,383,826
Iceland	500,000	629,082	-	-	1,129,082
Private donors in Singapore	359,058	328,500	183,408	206,045	1,077,011
South Sudan MPTF for Reconciliation, Stabilization, Resilience	-	-	-	1,035,976	1,035,976
Saudi Arabia	1,000,000	-	-	-	1,000,000
UN COVID-19 Response and Recovery Fund	-	-	499,201	441,788	940,989

UNHCR Division of External Relations 2 of 4

	Unearmarked	Softly earmarked	<b>Earmarked</b>	Tightly earmarked	Total
Intergovernmental Authority on Development	-	-	528,854	313,441	842,295
United Nations Trust Fund for Human Security	-	-	357,552	451,845	809,397
Burkina Faso	-	-	-	800,000	800,000
Start-up Fund for Safe, Orderly and Regular Migration	-	-	280,019	490,065	770,084
Monaco	47,790	-	179,211	512,188	739,189
Private donors in Mexico	84,992	6,510	502,176	63,396	657,074
United Nations Educational, Scientific and Cultural Organization	-	-	-	631,554	631,554
Estonia	119,474	91,463	273,152	105,573	589,662
Spotlight Initiative to eliminate violence against women and girls	-	-	-	511,337	511,337
Private donors in Luxembourg	-	-	-	489,260	489,260
Liechtenstein	110,375	331,126	-	-	441,501
Private donors in the United Kingdom	-	-	-	375,000	375,000
Private donors in Indonesia	140,379	-	35,000	196,123	371,502
The World Bank	-	-	-	369,624	369,624
World Food Programme	-	-	-	366,854	366,854
Bailiwick of Jersey	-	-	354,108	-	354,108
Brazil	-	-	250,000	74,541	324,541
Republic of the Congo	-	-	-	323,702	323,702
Turkey	300,000	-	-	-	300,000
Private donors in Egypt	58,039	36,617	35,941	165,994	296,590
United Nations Department of Political and Peacebuilding Affairs	-	-	17,345	266,853	284,199
Private donors in Iraq	-	-	-	263,417	263,417
Private donors in Austria	26,880	2,591	454	230,426	260,351
United Nations Conflict-Related Sexual Violence Prevention MPTF	-	-	251,008	-	251,008
Fundación ACNUR Comité Argentino (Argentina) NP	122,060	-	122,060	-	244,120
Private donors in Oman	61,284	40,670	24,000	102,938	228,892
Private donors in Belgium	110,324	48,239	32,843	25,653	217,059
South Africa	214,625	-	-	-	214,625
Malta	47,790	90,401	61,350	-	199,541
Morocco	150,000	-	-	13,459	163,459
Romania	-	-	-	163,153	163,153
United Nations Joint SDG Fund	-	-	116,598	45,846	162,444
Private donors in Kenya	24,307	84,121	5,201	17,053	130,681
United Nations Development Programme	-	-	18,518	89,241	107,759
United Nations Albania SDG Acceleration Fund	-	-	-	101,601	101,601
Algeria	100,000	-	-	-	100,000
Philippines	100,000	-	-	-	100,000
United Nations Integrated Transition Assistance Mission in Sudan	-	-	-	92,076	92,076
Portugal	67,790	-	-	-	67,790
World Health Organization	-	-	-	66,587	66,587
Singapore	60,000	-	-	-	60,000
Angola	-	-	-	60,000	60,000
Armenia	5,000	-	5,000	49,000	59,000
Lithuania	-	58,617	-	-	58,617
Kazakhstan	-	-	35,000	21,226	56,226
Peru	54,348	-	-	-	54,348

UNHCR Division of External Relations 3 of 4

	Unearmarked	Softly earmarked	Earmarked	Tightly earmarked	Total
Argentina	-	-	-	53,550	53,550
Serbia	-	-	-	51,874	51,874
Slovenia	-	46,893	-	-	46,893
Poland	-	-	-	43,500	43,500
Holy See	5,000	25,000	-	10,000	40,000
Nigeria	-	-	-	37,094	37,094
Slovakia	-	36,585	-	-	36,585
Cyprus	35,800	-	-	-	35,800
Guyana	-	-	-	31,766	31,766
Uruguay	30,000	-	-	-	30,000
United Nations Environment Programme	-	-	30,000	-	30,000
Thailand	20,000	-	-	-	20,000
Kuwait	-	-	-	19,745	19,745
Kyrgyzstan	-	-	-	17,392	17,392
Mexico	-	-	-	15,935	15,935
Costa Rica	15,037	-	-	-	15,037
Bulgaria	15,000	-	-	-	15,000
Montenegro	11,947	-	-	-	11,947
Latvia	-	11,933	-	-	11,933
Azerbaijan	-	-	-	3,604	3,604
Other private donors <sup>3</sup>	8,038	33,657	82,546	25,221	149,462
Total	577,814,231	672,073,740	1,847,881,373	834,868,870	3,932,638,215

### Notes:

- 1. Voluntary contributions recorded in 2020 are listed with their earmarking modality as defined in the Grand Bargain.
- $2. \ Includes \ a \ total \ of \ \$1,\!260,\!334 \ in \ contributions \ from \ other \ public \ sources \ channelled \ through \ \textit{Espa\~na} \ con \ \textit{ACNUR} \ .$
- $3. \ Contributions \ from \ private \ donors \ are \ shown \ here \ where \ the \ total \ for \ the \ country \ is \ less \ than \ \$100,000.$
- M. Denotes a multi-donor funding mechanism.
- NP. Denotes a UNHCR National Partner. These are independent, non-governmental organizations established to raise private sector funds in support of UNHCR.
- $R.\ Denotes\ donors\ of\ reserve\ pledges\ for\ which\ the\ level\ of\ earmarking\ is\ unknown.\ These\ are\ provisionally\ classified\ as\ "earmarked".$

# Summary table as at 13 September 2021 In millions of US dollars

III IIIIIIIOIIS OI OS dollais		
Original budget		8,615.8
Suppplementary budgets		631.7
Current budget	(A)	9,247.6
Carry-over from prior year		565.9
Voluntary contributions in 2021		3,932.6
Voluntary contributions from prior years for activities with implementation in 2021		109.1
Voluntary contributions in 2020 for activities with implementation in future years		(34.2)
United Nations regular budget		43.2
Other estimated funds available and adj	ustments	50.0
Estimated funds available	(B)	4,666.7
Projected funding gap	(C) = (B) - (A)	(4,580.9)

For more information see http://reporting.unhcr.org.

Follow us on @UNHCRgov

UNHCR Division of External Relations 4 of 4